AccessionIndex: TCD-SCSS-V.20160425.001

Accession Date: 25-Apr-2016 Accession By: Paul O'Kane

Object name: Data General DG1/2T Owner's Manual

Vintage: c.1984

Synopsis: Data General, Data General One Model 2T Owner's Manual, Rev.02, P/N:

0690000233, Data General Corporation, Japan, August 1987.

Description:

The DG One Portable Computer Model 2T was a portable computer manufactured by Data General. The DG1/2T in this collection was made in about 1987. It is complete with power supply, owner's manual and original carrying-case. See the Hardware category of this catalog.

For the front and rear covers, title pages, table of contents, selected content, etc, see Figure 1 onwards below.

The homepage for this catalog is at: https://www.scss.tcd.ie/SCSSTreasuresCatalog/ Click 'Accession Index' (1st column listed) for related folder, or 'About' for further guidance. Some of the items below may be more properly part of other categories of this catalog, but are listed here for convenience.

Accession Index	Object with Identification
TCD-SCSS-V.20160425.001	Data General DG1/2T Owner's Manual, Data General, Data General One Model 2T Owner's Manual, Rev.02, P/N: 0690000233, Data General Corporation, Japan, August 1987. c.1984.

References:

1. Wikipedia, IBM System/360 Model 44, see: https://en.wikipedia.org/wiki/Data_General-One Last browsed to on 7-Jun-2016.

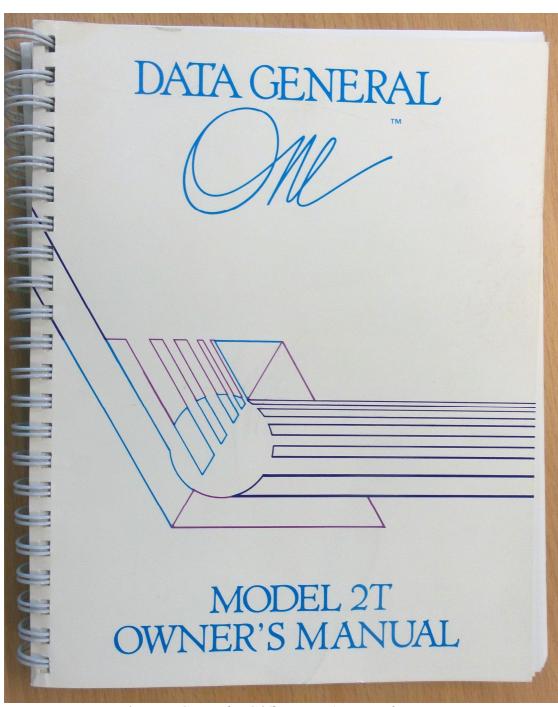


Figure 1: Data General DG1/2T owner's manual, Front Page

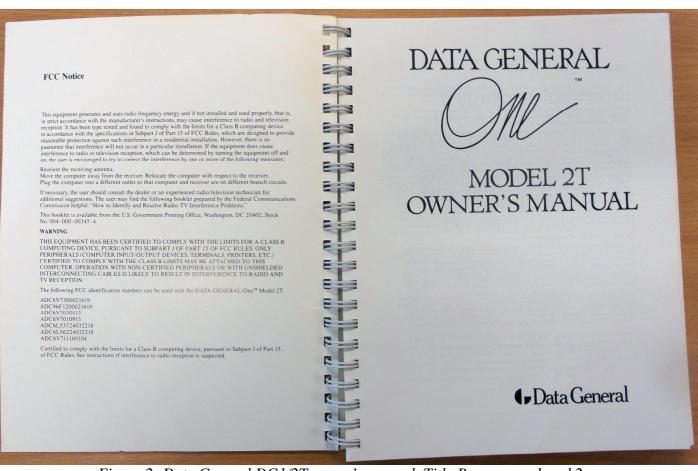


Figure 2: Data General DG1/2T owner's manual, Title Pages page 1 and 2

Notice Data General Corporation (DGC) has prepared this document for use by DGC personnel, customers, and prospective customers. The information contained herein shall not be reproduced in whole or in part without DGC's prior written approximation contained herein shall not be reproduced in whole or in part without DGC reserves the right to make changes in specification and other information contained in this document without prior notice, and the reader should in all cases consult DGC to determine whether any such changes have been made. Welcome to Your DATA GENERAL ANY SUCH CHARDES have been made. THE TERMS AND CONDITIONS GOVERNING THE SALE OF DGC HARDWARE PRODUCTS AND THE LICENSING OF DGC SOFTWARE CONSIST SOLELY OF THOSE SET FORTH IN THE WRITTEN CONTRACTS BETWEEN DGC AND ITS CUSTOMER IN SUCH SUCH THAT A LICENSE AGREEM. A SEALED PACKAGE. THE RICHTS AND OBLIGATIONS WITH RESPECT TO SUCH SOFTWARE, INCLUDING ANY INFORMATION AND OBLIGATIONS WITH RESPECT TO SUCH SOFTWARE, ARE DEFINED AND GOVERNED BY THE TERMS AND CONDITIONS OF SUCH LICENSE AGREEMENT. NO REPRESENTATION OR OTHER AFFIRMATION OF FACT CONTAINED IN STATEMENTS REGARDING CAPACITY, RESPONSE-TIME PERFORMANCE, SUITABILITY FOR USE OR PERFORMANCE OF PRODUCTS DESCRIBED HEREIN SHALL BE DEEMED TO BE A WARRANTY BY DGC FOR ANY PURPOSE, OR GIVE RISE TO ANY LIABILITY OF DGC WHATSOEVER. **Model 2T** IN NO EVENT SHALL DOC BE LIABLE FOR ANY INCIDENTAL, INDIRECT, SPECIAL OR CONSEQUENTIAL DAMAGE WHATSOEVER (INCLUDING BUT NOT LIMITED TO LOST PROFITS), ARISING OUT OF OR RELATED TO THIS DOCUMENT OR THE INFORMATION CONTAINED IN IT, EVEN IF DOC HAS BEEN ADVISED, KNEW OR SHOULD HAVE KNOWN OF THE POSSIBILITY OF SILICH DAMAGES. **Personal System** COT THE POSSIBILITY OF SUCH DAMAGES (EQ.) DASHER, DATAPREP ECLIPSE ECLIPSE MV/4000, ECLIPSE MV/6000, ECLIPSE MV/8000, ENTERPRISE, INFOS, microNOVA, MANAP, NOVA, PRESENT, PROXI, SUPERNOVA, and TRENDVIEW are US registered trademarks of Data General Corporation, and A-Z TEXT, BUSICEN, BusiFEN, BusiTEXT, COMPUCALC, DATA GENERALON, DEFINE, DESKTOP GENERATION, DG/L ECLIPSE MV/1000, FORMA-TEXT, GDC/1000, GENAP, GW4000, METEOR, microECLIPSE, REV-UP, SLATE, SWAT, and XODIAC are US. trademarks of Data F The DATA GENERAL/One Model 2T personal system is a compact, portable computer with the power and features of larger desktop systems. It comes with the industry-standard MS™-DOS operating system and 512 kilobytes of memory. The basic unit also includes a full-sized display screen, a keyboard, and an internal diskette drive — all in a package that weighs less than 12 pounds. Your system is equipped with one of two types of screens: a backlit "LCD" (liquid crystal display) or a lightemitting "EL" (electroluminescent) display. If you have the Model 2T-LCD system, a battery pack is included. ADM is a trademark of Lear Siegler, Inc. MS and GW are trademarks and Microsoft is a registered trademark of Microsoft Corporation. WordStar is a registered trademark of MicroPro International Corporation. Lost and 1:2-3 are trademarks of Losto. Development Corporation. CPM-86 is a registered trademark of Digital Research, Inc. Touch-Tone is a trademark of American Telephone and Telegraph. IBM is a registered trademark of International Business Wachines Corporation. 1 The DATA GENERAL/One Model 2T personal system has built-in soft-ware for running diagnostics and functioning as a computer terminal. You can also expand your system to include an external numeric keypad, a printer, a built-in modem, a second internal diskette drive or a fixed disk, an external 5 1/4* diskette drive, added memory, and other options to make your Model 2T a comprehensive system. DATA GENERAL/ONE™ MODEL 2T OWNER'S MANUAL 3 2 2 069-000233

Figure 3: Data General DG1/2T owner's manual, Title Pages page 3 and 4




Figure 4: Data General DG1/2T owner's manual, Title Pages page 5 and 6




Figure 5: Data General DG1/2T owner's manual, Title Pages page 7 and Contents Pages page i

Table of Contents			Table of Contents
Chapter 3	Using the Keyboard	Chapter 5	Communicating with Another Computer
	External Numeric Keypad		Telecommunication
Chapter 4	Using MS-DOS		Steps in Telecommunication 5-3 Connect Your Modem 5-4
	What is MS-DOS? 4-1 What Are Commands and Files? 4-1 Starting MS-DOS 4-2 Using MS-DOS Commands 4-3 Displaying Information about Commands: HELP 4-3 Displaying Contents of a Diskette or Fixed Disk:		Select the Modem Line Characteristics 5-6 Select the Terminal Characteristics 5-8 Select the Print Option 5-10 Activate the Modem (Go On-Line) 5-11 Dial and Log On 5-11 Log Off and Hang Up 5-11
	DIR	7	Data-Only Connection Example 5-12 Acoustic Coupling 5-14
	Copying a File: COPY	Chapter 6	Printing
	Deleting a File: DEL		Connecting Your Printer 6- Configuring a Parallel Printer 6- Configuring a Serial Printer 6-
	RESTORE	Chapter 7	Using 51/4" Diskettes
	Directories	F	Connecting the 5¼" Drive
	Removing a Directory: RMDIR		Running an Application
	Special MS-DOS Editing and Control Keys		
	069-000233	069-000233	

Figure 6: Data General DG1/2T owner's manual, Contents Pages page ii and page iii

Table of Contents	E		Table of Contents
Chapter 8	Troubleshooting		Reading the Contents of a Register
	Power-Up Test 8-1 Diagnostics 8-3		Bit-Mapped Registers
	Testing Memory 8-4 Testing Diskette Drives 8-5 Testing the Fixed Disk 8-6	P	Duplex and Echoing Mode Selection
	Common Error Messages	Appendix D	Installing Options
	Device Error Messages		Installing the Internal Modem D-2 Installing a Memory Card D-4 Installing Option Cards D-6
Appendix A	Options, Accessories, and Supplies Built-in Hardware OptionsA-1		Using a Color Adapter
	Additional Hardware Options A-2 Supplies and Accessories A-4		Replacing the Lithium Battery
Appendix B	Model 2T Built-in Functions and Menus	Appendix E	ASCII Conversion Chart
	Using the Built-in FunctionsB-1	Annondin E	H-i ab. H. i l. i l. v. l. v. l.
	When to Use the Built-in Functions	Appendix F	Using the United Kingdom Keyboard Installing the Keyboard
	System Setup Menu	5	Using the Built-in Functions Terminal Emulator F-3 Creating Accented Characters F-4 Creating Special Characters F-5
	Disk Drive Configuration Menu B-7 COM1 Parameters Menu B-8 COM2 Parameters Menu B-9	Appendix G	Environmental Requirements
	Terminal Emulation Menu B-10 Diagnostics Menu B-12	Appendix H	Extended Disk Drive Configuration Table
	Internal Modem Commands		Table
	Important Terms	Glossary	
	The Sequence of Modem Commands C-2 Modem Commands C-3 Modem Result Codes C-11	Index	
	Voice and Data Mode Selection	F	
	069-000233	-	

Figure 7: Data General DG1/2T owner's manual, Contents Pages page iv and page v

Table of Contents Table	Introduction Getting Ready to Use Your Personal System
1-1 Drive Assignments for Internal Diskette and Hard Disk Systems 3-1 Frequently Used Keys 3-2 The Numeric Keypad 3-3 PC-Compatible Key Combinations 3-4 Comparison of Model 2T and D200 Keyboards 4-1 The MS-DOS Function Keys 4-2 Some Common MS-DOS Operations 7-1 Drive Assignments for Systems with the 5¼" Drive 8-1 Troubleshooting Chart C-1 Internal Modem Commands C-2 S-Register Commands E-1 ASCII Conversion Chart F-1 Creating Special Characters H-1 Disk Drive Configuration	diskette ready to use. This introduction tells you how to assemble these elements so you can operate your computer. Remember to save the carton and all packing materials that came with your unit; you will need them if you ever have to reship the unit. CAUTION: Do not try to disassemble your personal system. Only a Data General Corporation service representative should do this. You can, however, enhance your personal system by adding options at designated slots. See Appendix D for information on installing options.
vi 069-4	00233

Figure 8: Data General DG1/2T owner's manual, Contents Pages page vi and Introduction Page 1